

Sub-regional Analysis of the Status of Aichi Biodiversity Target 12

Capacity-building workshop for the Pacific on achieving Aichi Biodiversity Targets 11 and 12 Nadi, Fiji

Dr. Sarat Babu Gidda Convention on Biological Diversity

11 July 2016



Explanation of the Elements of Aichi Biodiversity Target 12

By 2020,

- ...the extinction of known threatened species has been prevented and...
- ...their conservation status, particularly of those most in decline, has been improved and sustained.



Status of Aichi Biodiversity Target 12

Extinction of known threatened species has been prevented



The conservation status of those species most in decline has been improved and sustained





Assessment of Conservation Status by the IUCN Red List of Threatened Species

	Estimated number of described species	Percent of species evaluated by the 2015 IUCN Red List version 2015-4
VERTEBRATES		
Mammals	5,515	99.8
Birds	10,424	100.0
Reptiles	10,272	45.0
Amphibians	7,448	87.0
Fishes	33,200	44.0
Subtotal	66,859	62.0
INVERTEBRATES		
Insects	1,000,000	0.6
Molluscs	85,000	8.0
Crustaceans	47,000	7.0
Corals	2,175	40.0
Arachnids	102,248	0.2
Velvet Worms	165	7.0
Horseshoe Crabs	4	100.0
Others	68,658	0.7
Subtotal	1,305,250	1.0
PLANTS		
Mosses	16,236	0.6
Ferns and Allies	12,000	3.0
Gymnosperms	1,052	96.0
Flowering Plants	268,000	7.0
Green Algae	6,050	0.2
Red Algae	7,104	0.8
Subtotal	310,442	7.0
FUNGI AND PROTISTS		
Lichens	17,000	0.1
Mushrooms	31,496	0.1
Brown Algae	3,784	0.4
Subtotal	52,280	0.1
TOTAL	1,734,831	5.0



Development of Threatened Species Country Data Dossiers

126 country dossiers

Information available from BirdLife
International, the Digital Observatory for
Protected Areas, and the IUCN Red List.

- Threatened Species identified by the IUCN Red List for various taxonomic groups
- Threatened Bird Species
- Critically Endangered Endemic Species

Dossiers have helped to compile the regional, sub-regional and global-level status of the target

Country Data Dossier for Aichi Target 12: Reducing Risk of Extinction

PAPUA NEW GUINEA – Country Data Dossier for Reducing Risk of Extinction Summary Sheet

Summary Table of Threatened Species Identified by the IUCN Red List

Mammals	Birds	Reptiles*	Amphibians	Fishes*	Molluscs*	Other Inverts*	Plants*
39	38	9	11	49	2	179	151

Amphibian, Mammal, Plant*, and Reptile* Threatened Species Identified by the IUCN Red List In Papua New Guinea:

- Out of 266 amphibian species, 11 are threatened or extinct
 - Out of 269 mammal species, 41 are threatened or extinct
 - · Out of 531 plant species, 151 are threatened or extinct
 - . Out of 238 reptile species, 10 are threatened or extinct

List of Threatened Species Identified by the IUCN Red List

Papua New Guinea has:

- 1 Critically Endangered (CR) amphibian species: Choerophryne sieafriedi
- 11 Critically Endangered (CR) mammal species: Aproteles bulmerge, Dendrologus pulcherrimus, Dendrologus scattae, Dorcopsis atrata, Petaurus abidi, Phalanger matanim, Pharatis Imogene, Pteralogex flanneryi, Salamus ponceleti, Spilocuscus rufoniger, Zaglassus bartani
- 17 Critically Endangered (CR) <u>plant* species</u>: Aglaia <u>mackiana</u>, <u>Bruguiera</u>, <u>hainesii</u>, <u>Calaphyllum</u>, <u>acutiputamen</u>, <u>Diaspyros</u>, <u>benstonei</u>, <u>Diaspyros</u>, <u>lolinapsis</u>, <u>Suina</u>, <u>grandifoliola</u>, <u>Suina</u>, <u>hashiral</u>, <u>Halfordia</u> <u>papuana</u>, <u>Helicia</u> <u>pellata</u>, <u>Helicia</u> <u>polyasmoides</u>, <u>Helicia</u> <u>subcordata</u>, <u>Hopea</u> inexpectata, <u>Madhuca boerlageana</u>, <u>Nothafagus</u> <u>nuda</u> <u>Eaphiopedilum</u>, <u>bougainvilleanum</u>, <u>Baphiopedilum</u>, <u>westwarthianum</u>, <u>Schistochila</u> <u>undulatifolia</u>
- 1 Critically Endangered (CR) reptile* species: Eretmochelys imbricate.

List of Bird Threatened Species

Papua New Guinea has 1 Critically Endangered (CR) bird species: Pseudobulweria becki.

List of Critically Endangered Endemic Species

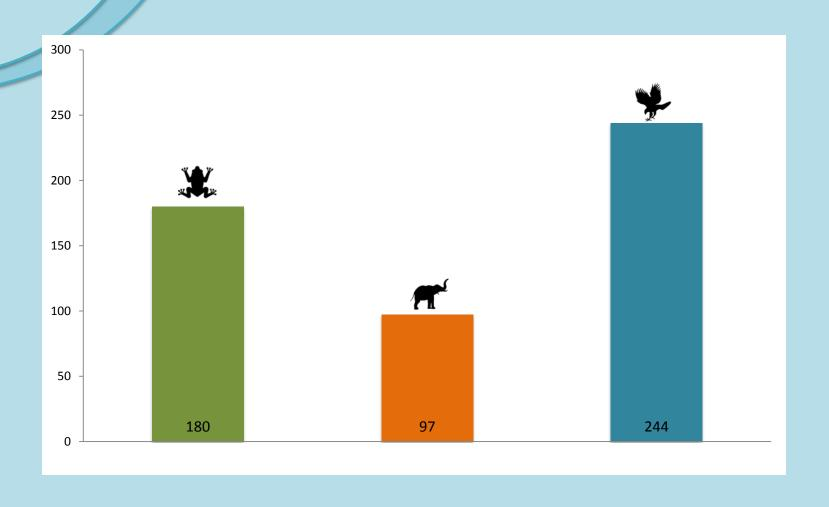
- Out of 1 Critically Endangered (CR) amphibian species, Papua New Guinea has 1 endemic amphibian species.
 Choerophryne, sieafriedi
- Out of 11 Critically Endangered (CR) mammal species, Papua New Guinea has 6 endemic mammal species: Aproteles bulmerge, Pharotis Imogene, Dendrologus scottae, Dorcopsis atrata, Estaurus, abidi, Phalanger matanim.
- Out of 1 Critically Endangered (CR) reptile species, Papua New Guinea has 0 endemic reptile species
- Out of 17 Critically Endangered (CR) plant species, Papua New Guinea has 15 endemic plant species: Schistochila undulatifolia, Paphiopedilum, bayaginvilleanum, Paphiopedilum, wentworthianum, Diaspyros benstonei, Diaspyros Jolinapsis, Nothofagus nuda Helicia pellata, Helicia polyosmoides, Helicia subcordata, Aglaia mackiana, Halifordia papuana, Guioa grandifaliala, Guioa hospital, Hopea inexpectata, Calaphyllum, acutioutamen
- Out of 1 Critically Endangered (CR) bird species, Papua New Guinea has 0 endemic bird species

1

^{*}Reptiles, fishes, nollyses, other invertebrates and plants: please note that for these groups, there are still many species that have not yet been assessed by the IUCN Red List and therefore, their status is not known. The figures presented for these groups should be interpreted as the number of species known to be threatened within those species that have been assessed to date, and not as the overall total number of threatened species for each group.

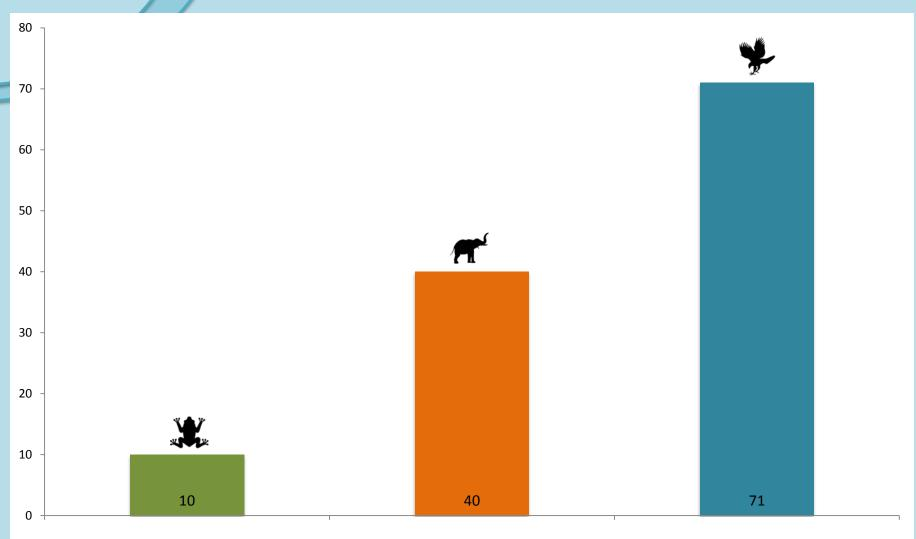


Number of <u>endemic</u> amphibian, mammal, and bird species in Micronesia, Melanesia and Polynesia



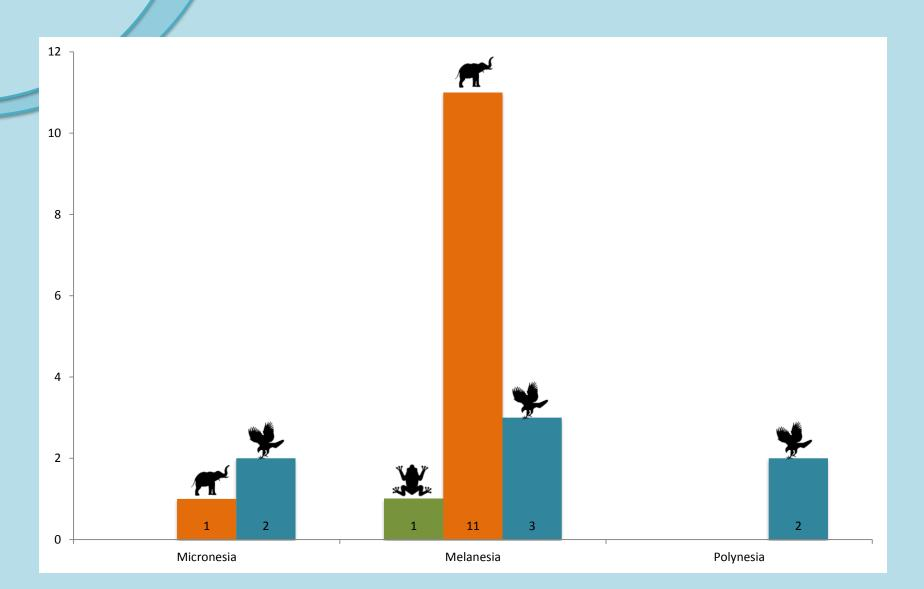


Number of <u>threatened endemic</u> amphibian, mammal, and bird species in Micronesia, Melanesia and Polynesia



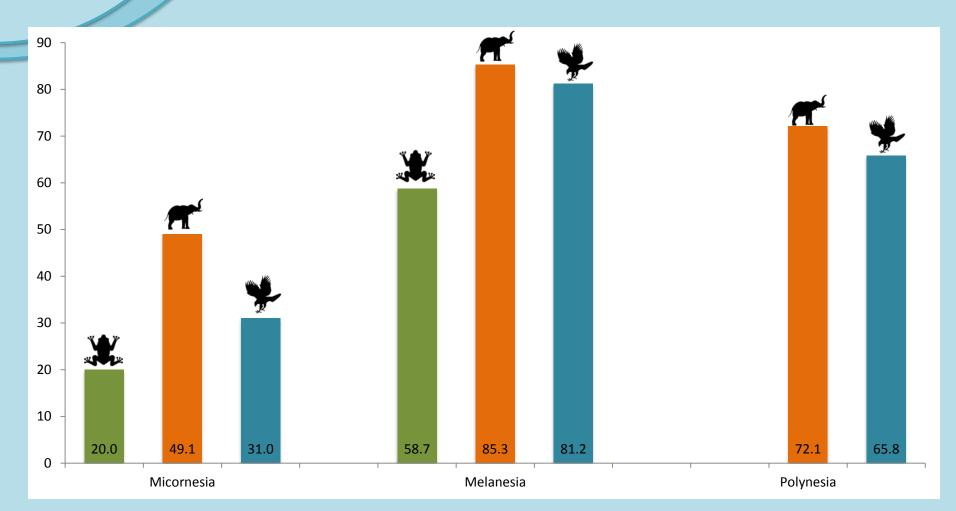


Number of <u>critically endangered endemic</u> amphibian, mammal, and bird species in Melanesia and Polynesia





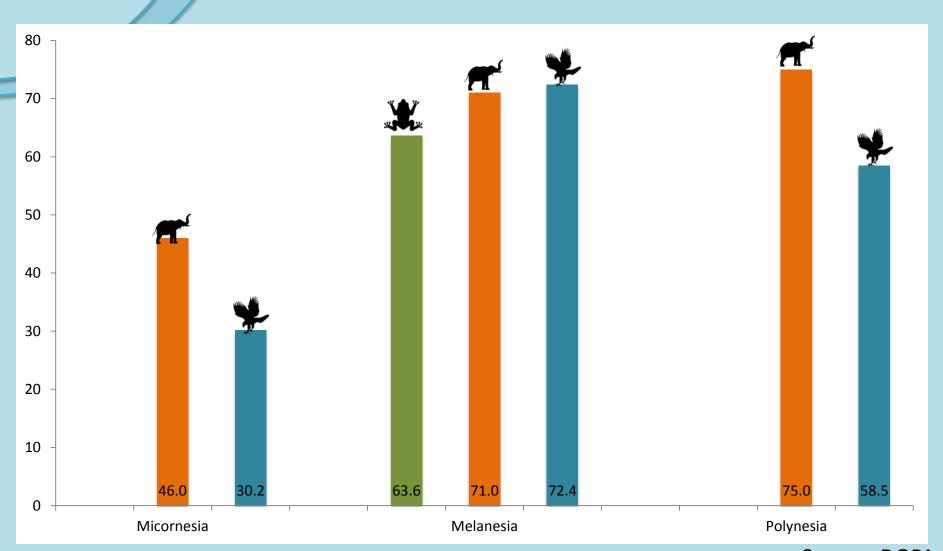
Average percentage of total amphibian, mammal, and bird species with some of their range (>0% to 100%) overlapping with protected areas in the Pacific



Source: DOPA



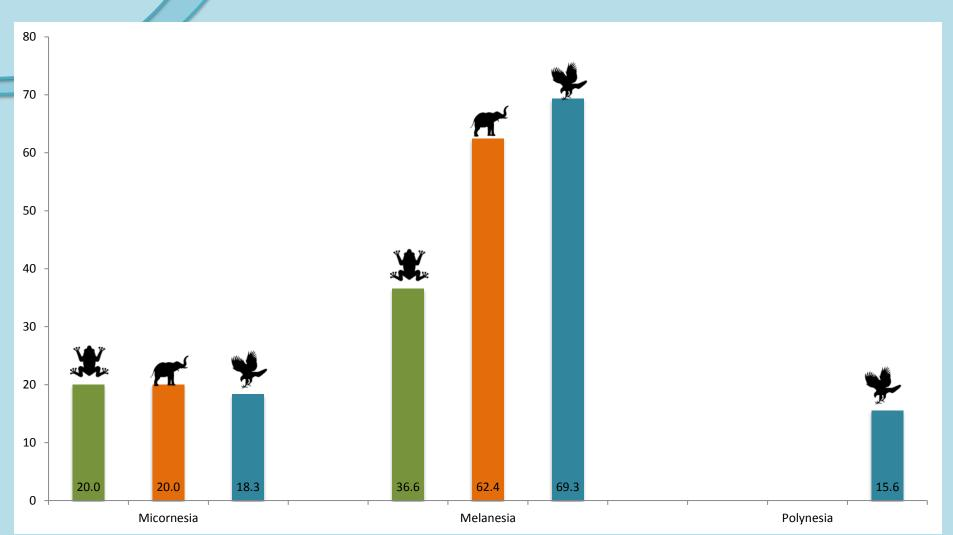
Average percentage of <u>threatened</u> amphibian, mammal, and bird species with some of their range (>0% to 100%) overlapping with protected areas in the Pacific



Source: DOPA



Average percentage of <u>endemic</u> amphibian, mammal, and bird species with some of their range (>0% to 100%) overlapping with protected areas in the Pacific



Source: DOPA



Number of Critically Endangered (CR) and Critically Endangered Endemic (CRE) Species in Micronesia

COUNTRY	Amphibians		Biı	Birds Mamr		ımals	Plants		Rep	tiles
COUNTRY	CR	CRE	CR	CRE	CR	CRE	CR	CRE	CR	CRE
Federated States of Micronesia	0	0	2	2	1	1	0	0	1	0
Kiribati	0	0	0	0	0	0	0	0	0	0
Marshall Islands	0	0	0	0	0	0	0	0	0	0
Nauru	0	0	0	0	0	0	0	0	0	0
Palau	0	0	0	0	0	0	0	0	1	0



Number of Critically Endangered (CR) and Critically Endangered Endemic (CRE) Species in Melanesia

COUNTRY	Amph	ibians	Bir	ds	Mammals Plants Rept		tiles			
COUNTRY	CR	CRE	CR	CRE	CR	CRE	CR	CRE	CR	CRE
Fiji	0	0	2	2	1	1	21	21	3	2
Papua New Guinea	1	1	1	0	11	6	17	15	1	0
Solomon Islands	0	0	2	1	6	4	0	0	1	0
Vanuatu	0	0	0	0	0	0	1	1	1	0



Number of Critically Endangered (CR) and Critically Endangered Endemic (CRE) Species in Polynesia

ı	COUNTRY	Amph	ibians	Bi	rds	Mammals Plants		Reptiles			
COUNTRY	CR	CRE	CR	CRE	CR	CRE	CR	CRE	CR	CRE	
	Cook Islands	0	0	0	0	0	0	8	8	0	0
	Niue	0	0	0	0	0	0	0	0	0	0
	Samoa	0	0	2	2	0	0	1	1	1	0
	Tonga	0	0	0	0	0	0	1	1	1	1
	Tuvalu	0	0	0	0	0	0	0	0	0	0

Availability of species conservation plans as per 5th National Reports for threatened species

	Vulnera	ble (VU)	Endange	red (EN)	Critically Endangered (CR)		
	Non- endemic Endemic		Non- endemic	Endemic	Non- endemic	Endemic	
Palau	0	0	1	0	0	0	
Tonga	0	0	0	1	0	0	
Solomon Islands	1	0	0	0	0	0	