

This initiative is supported by **PacWastePlus**-a 72 month project funded by the European Union (**EU**) and implemented by the Secretariat of the Pacific Regional Environment Programme (**SPREP**) to sustainably and cost effectively improve regional management of waste and pollution.

# ORGANICS FACTSHEET AERATED STATIC PILE COMPOSTING

Controlled aerobic decomposition of organic materials in large piles that are aerated through perforated pipes at the base of the pile

December 2022

Organic materials make up almost half of waste disposed to landfills and dumps in the Pacific. In landfills, intermingled with other waste, organic materials decompose "anaerobically", without oxygen, resulting in production of greenhouse gases and leachate entering surrounding waterways.

By diverting this material away from landfill and into a compost process, many benefits can be achieved:



Reduction of a significant volume of waste to landfills, almost doubling their life



Reduction in greenhouse gas emissions and leachate

Production of compost which can enrich soil quality and improve crop yield, increase soil water retention, and enhance food security and climate resilience for local communities

Composting mimics nature's method of decomposition, allowing organic material to break down "aerobically", with oxygen. A review of successful compost facilities in the Pacific and other Small Island Developing States, and considering climate and economic context of the Pacific, identified the following three methods of composting as appropriate for consideration in the Pacific for managing the typical "medium scale" throughput:



**Covered Bays** – <u>Factsheet #6</u> Organic material is composted in covered bays



Windrow Composting – <u>factsheet #7</u> Organic material is composted in long windrows



Aerated Static Pile Composting – this factsheet Organic materials is composted in large piles aerated through perforated pipes

This factsheet is intended for decision-makers and entrepreneurs in the Pacific who seek to process approximately **1 tonne or 20** wheelbarrows/day of organic material (*a common quantity in the Pacific*) at commercial, municipal, or on-farm facilities.

This publication provides information on recommended conditions, design features, equipment, and an overview of typical operations to enable an informed decision on whether this solution is appropriate.

To progress with this option or to understand further, please see the accompanying <u>Aerated Static Pile Composting Framework</u> <u>Operations Plan and Design Drawings</u>



An aerated static pile composting facility is an organics management solution most suited to a situation where:

- Medium quantities of organic material (*more than 1 tonne or 20 wheelbarrows/day*) are available and is currently being disposed, burnt, or otherwise discarded
- The organic materials to be composted contain high proportions (> 20%) of food organics and/or manure
- Approximately 375m<sup>2</sup> area of space is available (for processing 1 tonne or 20 wheelbarrows/day of input material)
- There is donor aid or investment capital available of approximately USD\$100,000 to invest into facility construction:
   A large impervious hardstand area with a slope of 2-3%, facility design examples are provided in the attached design drawings
  - Aeration units comprising blower unit, air distribution manifold, aeration pipes, designed by a qualified engineer or purchased as a kit.
  - Machinery such as a chipper/shredder\* and mechanical equipment to turn material (*i.e., a bobcat, frontend loader, or telehandler*)
- Electrical power (mains or solar) is available, unless wind-power is used
- Staff and resources are available for operating facility and maintaining machinery
- Water supply is available, preferably collected rainwater
- Piles can be protected from rain with flexible cover
- Finished compost can be stored under cover (preferred)
- A use or buyers for compost have been identified

#### Note:

- If mechanical turner is available, 4 staff are recommended to operate a facility processing 1 tonne or 20 wheelbarrows/day
- If no and mechanical equipment is available and manual turning of material is required, approximately 20 staff may be required to operate the facility

\* The high fibrous vegetation in the Pacific requires careful selection of the type of mulch/chipper equipment to purchase. Research suggests that "drum style" chippers are better for processing this vegetation compared to disc/flywheel style chippers. Before selecting equipment, it is recommended to read operating manuals carefully and speak to suppliers and experts. If the manual only refers to wood as a suitable input or the manufacturer cannot supply evidence of the equipment managing high fibrous vegetation, further research may be required.

## **Aerated Static Pile Composting System Overview**



- Water added as needed
- Composting process takes 12 weeks

#### **Typical Buyers / Users**

 Households, government or private sector landscaping companies, local growers



Pasteurised and composted soil conditioners and mulches Potting mix

Product Outputs

Manure from herbivore animals (pigs,

chickens, cows)

## **Process Overview**

Suitable Organic	Food organics		
Material Inputs	<ul> <li>Vegetation and garden organics, lawn clippings and hedge clippings, branches and untreated wood materials, noxious weeds</li> </ul>		
	Paper and cardboard ( <i>torn or shredded</i> )		
	Manure from herbivore animals ( <i>pigs, chickens, cows</i> )		
	Biosolids / sewerage sludge*		
	* Note: Biosolids can be composted in a windrow composting facility with appropriate controls to manage pathogens (see the Composting Standards), but finished compost is not recommend to be used for growing food (in gardens or crop fields). A separate organic facility may need to be established to process this material.		
Unsuitable Organic	Treated timber and other building materials		
Material Inputs	Plastics and other household waste		
	Manure from carnivore animals ( <i>dogs, cats</i> )		
Product Output	<ul> <li>Compost, for supply to households, government or private sector landscaping companies, local growers</li> </ul>		
	• Fine compost can be sold as soil and potting mix		
Speed	• ~12 weeks		
Difficulty	• Difficult; specialist training required for equipment operation and maintenance, aeration unit installation and operation, composting and compost monitoring		
Typical Collection Sites	Household, growers' markets, businesses, schools, community facilities		
Processing throughput	<ul> <li>Suitable scale is limited by available staff and equipment but &gt;500 kg/day recommended to justify capital investment</li> </ul>		
	• Preferred scale kg/day is 10,000 kg/day or 200 wheelbarrow		
Space requirement	Guidance on facility size:		
for processing 1 tonne / day	<ul> <li>1 tonne/day – 450 m<sup>2</sup> (about 1 basketball court)</li> </ul>		
	<ul> <li>5 tonne/day – 1,500 m<sup>2</sup> (about 1 50m pool)</li> </ul>		
	<ul> <li>20 tonne/day – 6,000 m<sup>2</sup> (about 1 rugby field)</li> </ul>		
	• The windrow footprint will also depend on the size and type of machinery used – i.e., the larger the bobcat / loaders, the faster the pile can be turned, increasing processing efficiencies.		
	Space is also required for:		
	<ul> <li>Raw material blending, storage, and processing (<i>shredding</i>)</li> </ul>		
	<ul> <li>Storage and refining of finished compost</li> </ul>		
	<ul> <li>Traffic access and vehicle parking</li> </ul>		
Capital Cost \$US	• US\$>100,000		
	* for purchase and construction of recommended equipment and facilities (discussed on the		
Typical operating costs US\$/tonne	US\$50-100/tonne (at preferred scale)		

Key Equipment / Requirements	Recommended Elements	Description
	Aerated Piles Design Features	<ul> <li>Minimum of two aerated static piles – typical pile size approximately 14x14m, requiring aeration of 4x12m pipes, to process 400-500m<sup>3</sup> of organic materials / year</li> <li>Aeration units comprising blower unit, air distribution manifold, aeration pipes, usually designed by a qualified engineer or purchased as a kit. Pipes normally placed around 1-3m apart.</li> <li>Pile height typically 1.5-4m and width 5-25m depending on equipment and aeration system used</li> </ul>
	Other facilities	<ul> <li>Steel cables for pulling out aeration pipes, and space for pulling aeration pipes (approximately 15 metres)</li> <li>Capacity to add run-off and clean water to composting material e.g., sprinklers, hose</li> <li>Electrical power supply (mains, generator, solar, wind)</li> <li>Tarps to cover piles</li> <li>Space for storage, shredding, blending, and watering of raw materials</li> <li>Mixing area, concrete pad of approximately 15x15m (depending on size of machine used)</li> <li>Space for covered maturation and storage of finished compost</li> <li>Space for screening and packaging of finished compost (if needed)</li> <li>Undercover storage for machinery, fuel and oil, and other equipment</li> </ul>
	Equipment (recommended)	<ul> <li>Shredder/chipper</li> <li>Bucket loader, such as a small front-end loader, a bobcat, a telehandler, or tractor to handle material</li> <li>Temperature probe</li> <li>Water supply, hose with flow regulator, sprinkler/irrigator</li> <li>Shovels</li> </ul>
	Equipment (optional)	<ul> <li>Screen</li> <li>Carbon dioxide probe</li> <li>Facility for bagging finished compost</li> <li>Pump for extracting water from leachate pond, if used</li> </ul>
	Signage	Effective signage at compost facility to illustrate the process and requirements
	Education materials	• Education materials to educate households, businesses, and community facilities etc on how to separate organics correctly, and how to purchase and use locally pro- duced compost
	Staff	Staff required for collection and transport of organic items, operation of equipment, undertaking composting process
	Procedures and training	<ul> <li>Standard Operating Procedure for staff to comply with</li> <li>Training required for operating equipment, collecting material, operating compost facility, delivering awareness messages</li> </ul>

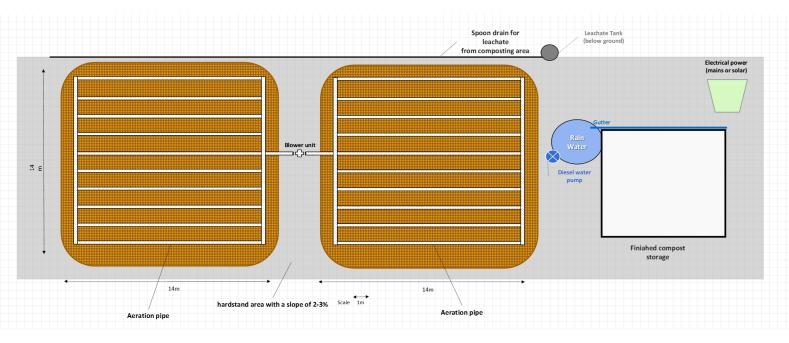


## SWOT Analysis – Aerated Static Pile Composting

Strengths	Weaknesses
<ul> <li>Well understood, proven technology, with extensive training materials available</li> <li>Relatively low cost (<i>per tonne</i>) and high capacity form of commercial scale composting</li> <li>Requires less turning than windrow composting</li> <li>Improved control of process and impacts on local environment</li> <li>Effectively manages risks of pathogens and plant propagules</li> <li>Biosolids can be composted in an aerated static pile composting facility with controls to ensure pathogens are managed (<i>note: finished compost is not recommend to be used for growing food (in gardens or crop fields)</i>. A separate organic facility may need to be established to process this material).</li> <li>Shredder/chipper, and mechanical turning equipment are expensive to purchase and maintain</li> <li>Requires a large area and large amounts of fresh water</li> <li>Can pollute air and water if poorly built or managed</li> <li>Requires impermeable hardstand and drainage, which can be expensive to install</li> </ul>	Shredder/chipper, and mechanical turning equipment are expensive to purchase and maintain
Opportunities	Threats
<ul> <li>Could be constructed on capped landfill sites to share hardstand and drainage infrastructure</li> <li>There may be cultural barriers to community purchasing compost</li> <li>Requires behaviour change from community to separate organic materials for collection</li> <li>Labour, transport, and operating costs mean composting facility is non-viable for amount of material available</li> <li>Processing costs not covered by product sales and no gate fee available</li> <li>Pollution of surface and groundwater due to poor design and operation</li> <li>Odour complaints due to poor process design and operation</li> <li>Equipment provided is not used, or is put to other uses</li> </ul>	<ul> <li>There may be cultural barriers to community purchasing compost</li> <li>Requires behaviour change from community to separate organ materials for collection</li> <li>Labour, transport, and operating costs mean composting facilit is non-viable for amount of material available</li> <li>Processing costs not covered by product sales and no gate fee available</li> <li>Pollution of surface and groundwater due to poor design and operation</li> <li>Odour complaints due to poor process design and operation</li> <li>Equipment provided is not used, or is put to other uses</li> </ul>

## **Indicative Design Drawing**

Editable Facility Design Drawings are provided to assist with the initial design and layout of an <u>Aerated Static Pile Compost</u> <u>Facility</u>, illustrating possible site layout and recommended infrastructure for a facility processing approximately 1 tonne / day of organic material. Tailer these drawings to match the expected throughput and specific site conditions (*driveway, slope, etc*). Once tailored, these drawings may be provided to an architect or public works team to complete detailed design and costing of a proposed facility.



## **Operations Overview**



#### **Receive and Inspect**

- Check incoming vehicles
- Reject loads with contaminants (general waste, weeds, chemicals) send to landfill
- Received clean loads
- Tip in sorting area, remove remaining contaminants

#### Size Reduce

• Shred (or cut with a machete) materials >100mm



#### Mix Inputs and Form Piles on Aeration System


- Pipes ~1-3m apart
- Pile: H~1.5-4m, W~5-25m

#### Composting - 42-56 days Maturation - 21-28 days

#### **Inspect and Monitor**

- Monitor temperature and moisture throughout composting , keep records
- Monitor temperature and moisture, keep records






#### Screen

• To meet customer specification

## Product Storage

Undercover if possible





**Product Release** 

## **PacWastePlus Programme**

The Pacific – European Union (EU) Waste Management Programme, PacWastePlus, is a 72-month programme funded by the EU and implemented by the Secretariat of the Pacific Regional Environment Programme (SPREP) to improve regional management of waste and pollution sustainably and cost-effectively.

#### About PacWastePlus

The impact of waste and pollution is taking its toll on the health of communities, degrading natural ecosystems, threatening food security, impeding resilience to climate change, and adversely impacting social and economic development of countries in the region. The PacWastePlus programme will generate improved economic, social, health, and environmental benefits by enhancing existing activities and building capacity and sustainability into waste management practices for all participating countries. Countries participating in the PacWastePlus programme are: *Cook Islands, Democratic Republic of Timor-Leste, Federated States of Micronesia, Fiji, Kiribati, Nauru, Niue, Palau, Papua New Guinea, Republic of Marshall Islands, Samoa, Solomon Islands, Tonga, Tuvalu, Vanuatu.* 

#### **KEY OBJECTIVES**

#### **Outcomes & Key Result Areas**

The overall objective of PacWastePlus is "to generate improved economic, social, health and environmental benefits arising from stronger regional economic integration and the sustainable management of natural resources and the environment". The specific objective is "to ensure the safe and sustainable management of waste with due regard for the conservation of biodiversity, health and wellbeing of Pacific Island communities and climate change mitigation and adaptation requirements".

#### **Key Result Areas**

- Improved data collection, information sharing, and education awareness
- Policy & Regulation Policies and regulatory frameworks developed and implemented.
- Best Practices Enhanced private sector engagement and infrastructure development implemented
- Human Capacity Enhanced human capacity

#### **Our Regional Organics Project**

Organic material is biodegradable matter such as kitchen scraps (food); garden cuttings, grass and branches; and paper. Combined data from 13 waste audits in the Pacific found that approximately 40% of waste disposal to our landfills and dumps is organics. When processed correctly (in an "aerobic" or oxygen-filled environment), organic materials can produce valuable nutrient rich products, such as compost, suitable for soil enhancement and food cultivation. However, when intermingled with other waste and disposed in a landfill or dump (an "anaerobic" environment), organic material can release toxic leachate and generate methane gas.

The purpose of this regional project is for Pacific stakeholders, now and into the future, to have practical and resources and decision-support needed to design and implement their own effective organics management solutions, appropriate for their own context and communities. Fiji, FSM, RMI, and the Solomon Islands have chosen organics as a priority or secondary priority of their PacWastePlus country project. The Organics regional project will review existing Organic facilities from the region, undertake technical research, and adopt findings and resources from Country Projects to develop:

- a "Minimum Standard" technical framework for countries to have as a resource when designing and operating their own organics processing facility
- a "decision guidance resource/tool" to guide informed decision making around processing system design/ technologies, size and equipment requirements, operational processes, etc to suit any context and scale
- on-line training package to guide the application of "decision guidance resource/tool"
- resources to communicate with and empower communities to convert their organic "waste" to a valuable "resource" using appropriate solutions available (i.e., backyard, on-farm, community-level, or national-level organics processing).

### Learn more about our regional organics management programme by visiting https://pacwasteplus.org/regional-project/organics-management/

For more information please contact:



The PacWastePlus team on pwp@sprep.org





PacWastePlus

#### Disclaimer





or visit - www.pacwasteplus.org